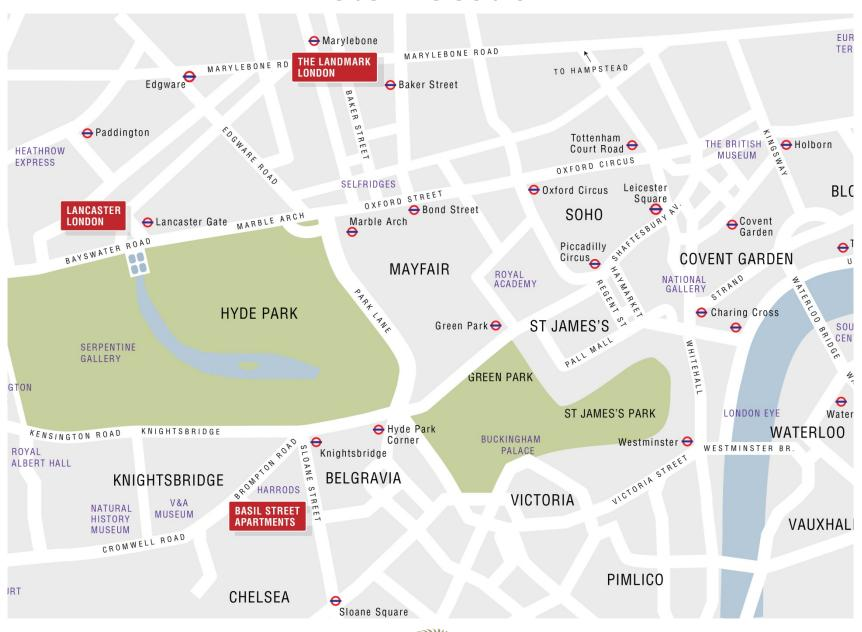
London 1 London







Hotel Location




An oasis of luxury in Central London





Grand Ballroom

504 Lunch/Dinner | 266 Classroom | 264 Cabaret



Grand Ballroom

Cabaret style





Ballroom


408 Lunch/Dinner | 176 Classroom | 160 Cabaret





Drawing Room

300 Drinks Reception | 180 Lunch/Dinner | 200 Theatre





Empire Room

220 Theatre





Tower Suite

25 Boardroom



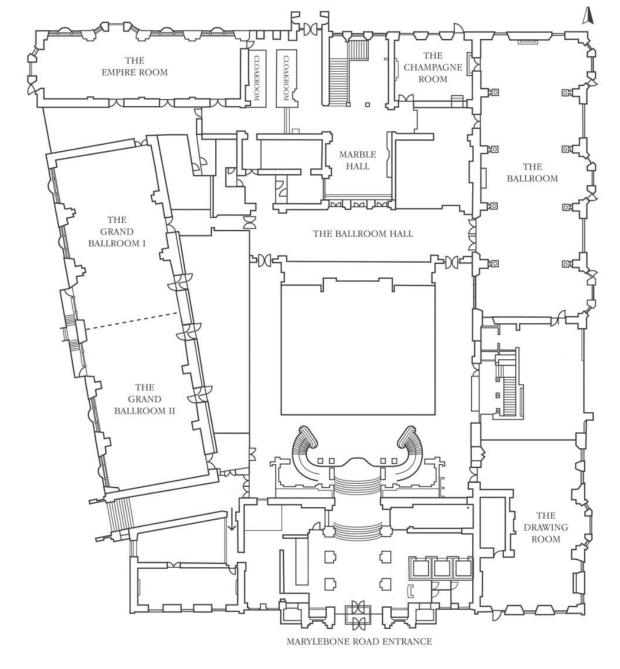


Landmark Rooms

16 Boardroom







Floor Plan



Superior and Deluxe Rooms

From 35 square metres | 376 square feet





Executive Room

Approx. 52 square metres | 560 square feet





Executive Twin Room

Approx. 52 square metres | 560 square feet





Luxurious Suites

From 60 square metres | 646 square feet









Dining at The Landmark London











Luxurious Spa & Health Club







The Landmark London 222 Marylebone Road | London NW1 6JQ www.landmarklondon.co.uk | +44 (0) 20 7631 8000